

FAQ - Frequently Asked Questions

10.1" Industry Tablet PC

PXE boot on Agile X series

- Required hardware
- **BIOS** setup

Relevant for

• Agile / Agile X

Status: November 2020

Reservation: Technical data subject to change without notice. Changes, errors and misprints may not be used as a basis for any claim for damages.

Fon: +49 7931 597-0

Support: Download: Internet:

em-support@bartec.com http://automation.bartec.de www.bartec.com

Agile X series

FAQ: PXE boot

1.	Information	on of this FAQ	2
		Reference documents	
2.		E	
3.		PXE	
4.	Required s	software and hardware	4
	•	Required software	
		Required hardware	
5.	PXF - BIO)S setup	6

1. Information of this FAQ



Read carefully before commissioning the device.

The FAQ is an additional description to the available user manual and part of the device.

The FAQ is directed at all persons who are entrusted with handling the device.

Knowledge of the safety instructions and warnings in this FAQ and strict compliance with them is essential for safe handling.

- Carefully read the FAQ and especially the safety instructions before using the device.
- Make the FAQ accessible to all people who are entrusted with handling the device.

Warnings are used in this User Manual to warn of the risks of damage to property and personal injuries.

Symbol	Explanation	
(i)	Important advice and information for the effective, efficient and environmentally sound use of the product.	
✓	Condition that must be met before the subsequent actions can be performed.	
•	Individual steps you must take.	
1., 2.,	Various steps to be performed in the order specified.	
)	Indication of the results of a step or of several steps for monitoring success.	

1.1 Reference documents



All documents are available online from the following websites:

BARTEC: <u>www.bartec.com or http://automation.bartec.de</u>

Document BARTEC	Explanation
Quick Start Guide of:	It contains:
Agile / Agile X	Guidelines on commissioning and the safe use of hand-held scanners (including installation, safety information related to explosion protection and information regarding programming)

FAQ: PXE boot

Document BARTEC	Explanation		
User Manual of:	It contains:		
Agile / Agile X	All essential information for the user to make full use of the device. This manual includes a description of the system functions and capabilities, contingencies and modes of operation, and step-by-step procedures for system access and use.		
	Guidelines on commissioning and the safe use of hand-held scanners (including installation, safety information related to explosion protection and information regarding programming)		

2. About PXE

PXE = Preboot Execution Environment

The Agile X series support the PXE boot mode.

The following instruction provides information about required equipment and BIOS setup.

3. Notes to PXE

First, check that your PXE server supports UEFI or LEGACY or both.

This information is required for correct setup.

The settings on Agile X series and your PXE server must be identical that PXE boot can work correct.

4. Required software and hardware

Agile X series only support Ethernet and must use one of the following accessories to setup and proceed PXE.

4.1 Required software

We recommend to use the latest available BIOS version for this devices.

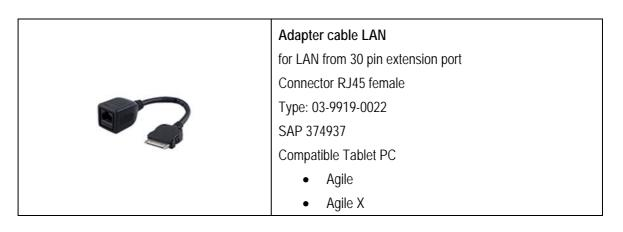
The latest version is listed on BARTEC support & Download page.

https://automation.bartec.de/tabletpcE.htm

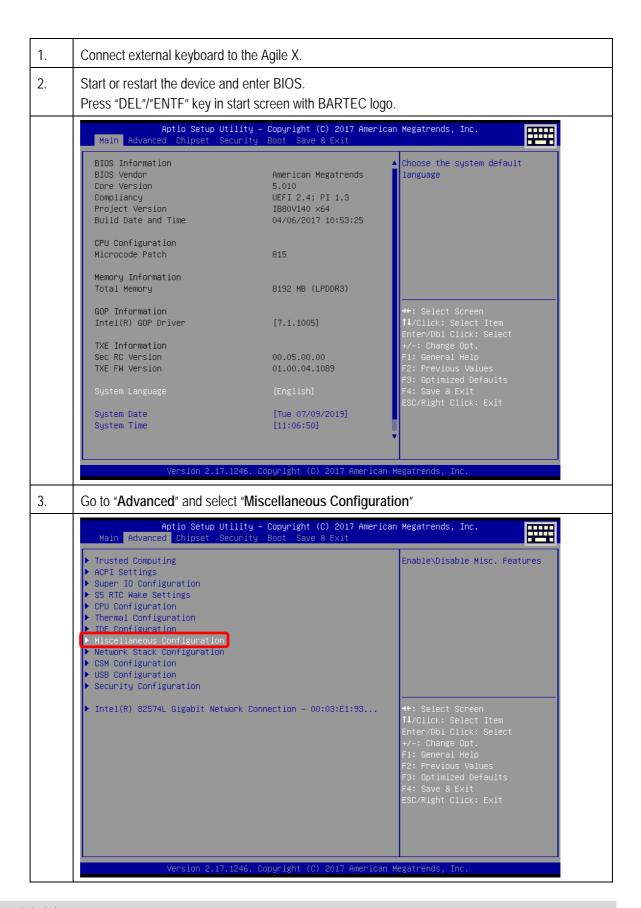
Select your product and go to section Driver. There you will find a Note what BIOS version is currently available.

If you have an older version you can use the contact information on same page to request the latest BIOS version.

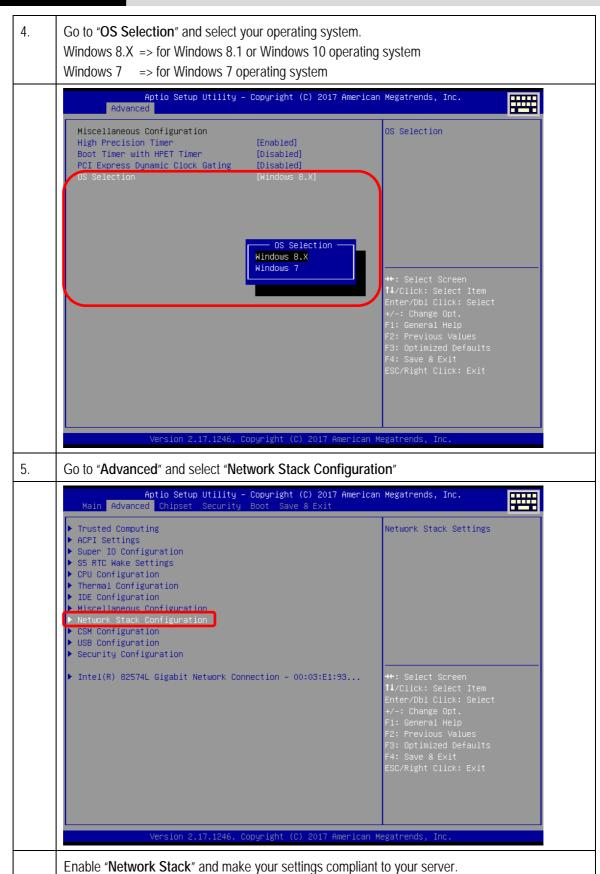
4.2 Required hardware

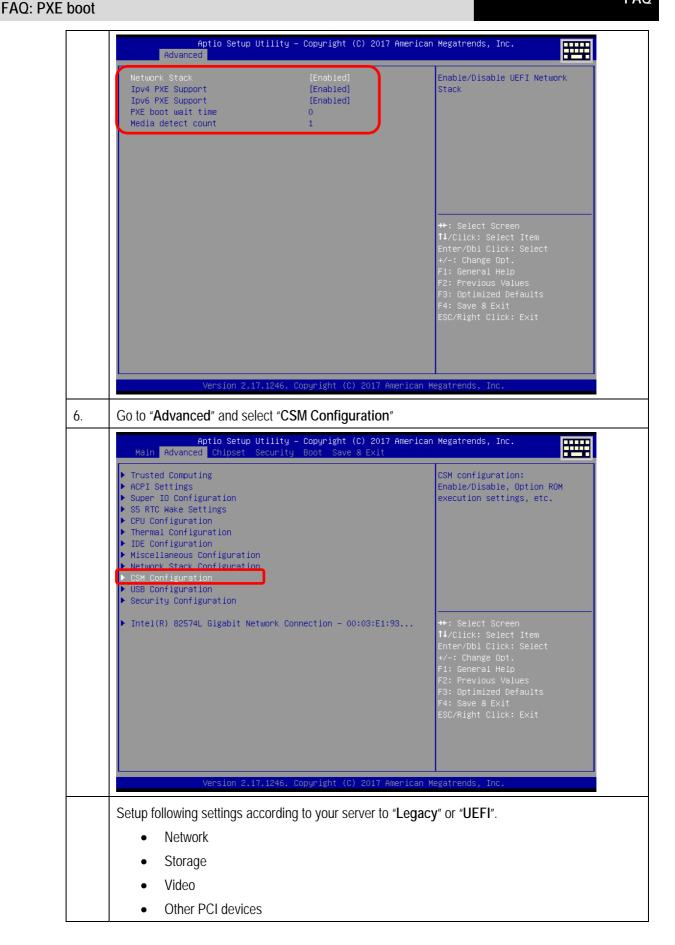


5. PXE – BIOS setup

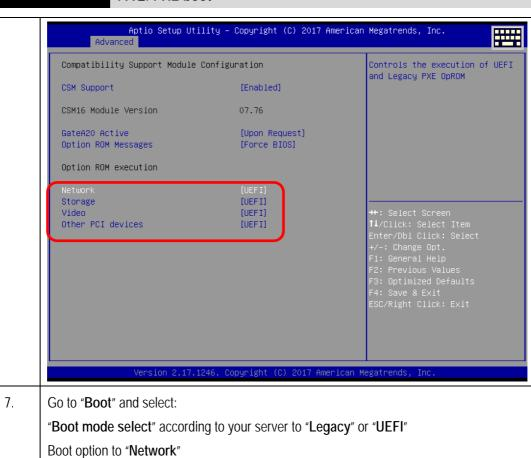


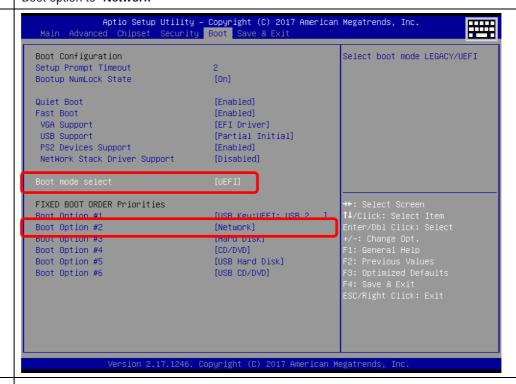
FAQ: PXE boot





FAQ: PXE boot





8. Go to "Save & Exit".

Select "Save Changes and Exit" to leave BIOS.